TEL: 02 9457 6011 sales@icp-australia.com.au www.icp-australia.com.au

Proudly Australian-Owned Since 1999





iNS-308

8-port 10/100 Mbps PoE(PSE) IoT Switch

■ Features ■ 8 PoE/PoE+ PSE capable ports, fully compliant to IEEE 802.3af/at ■ Up to 30 watts per PoE port at 24 ~ 57 VDC Power Input ■ Ethernet Bypass for Port 7 & Port 8 Power Management and Schedule Control for each PoE port ■ Web GUI configuration and management ■ SNMP_v2c Supports ■ Modbus Function Supports MQTT Supports









■ Introduction

The iNS-308 is 8-Port IoT Switch. Supports auto-negotiation, flow control and auto MDI/MDI-X function, providing up to 30W per port and independent PoE status LED can easily and quickly eliminate abnormalities.

Support simple and friendly UI, the user can manage the power supply status of the PoE device through the web page remotely. It also supports the power scheduling function so that the device will automatically turn off the power when it is not needed in order to achieve the purpose of energy saving.

iNS-308 features redundant & boost power design for use PoE application without 48V Power supply.

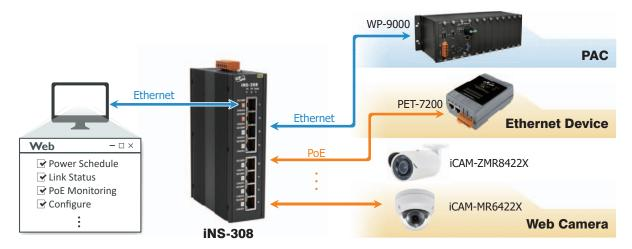
Specifications

Model	iNS-308	
EMS Protection		
EFT (IEC 61000-4-4)	± 1 kV	
ESD (IEC 61000-4-2)	± 4 kV Contact	
LED Indicators		
Status	PWR1, PWR2, Fault, POE, Link/Act, Speed	
Ethernet		
Ports	8 x RJ-45, 10/100Base-TX	
Standards	IEEE 802.3 for 10 Base-T IEEE 802.3u for 100 Base-TX IEEE 802.3x for Flow Control, Back Pressure Flow Control IEEE 802.3af Power Over Ethernet IEEE 802.3at Power Over Ethernet Energy Efficient Ethernet (EEE) as per 802.3az; this provides power savings during idle network activity	
Processing Type	Store & forward	
MAC Table	16 K	
Frame Buffer Memory	4 Mbit	
Isolation	1500 Vrms 1 minute	
PoE Technology		
PoE Compliance	100% IEEE 802.3at compliant	
PoE Power	Up to 30 watts per port	
PoE Pin Assignments	V+ (pin 1, 2), V-(pin 3, 6) , alternative A	
PoE Voltage	+53 VDC	
Power		
Reverse Polarity Protection		
Input Range	24 ~ 57 VDC Redundant dual Input	
Redundant Power Inputs	Yes	
Consumption	0.22 A @ 24 VDC without PD loading, 10A @ 24VDC with PD full loading (30W per ports) 0.10 A @ 53 VDC without PD loading, 5A @ 48VDC with PD full loading (30W per ports)	
Alarm Output	Yes, Relay 1 A @ 30 VDC	
Mechanical		
Casing	Metal	
Dimensions (mm)	DIN-rail mounting: 42 x 164 x120 mm	
Installation	DIN-rail mounting or wall mounting (optional)	
Environment		
Operating Temperature	-25 °C ~ +75 °C	
Storage Temperature	-40 °C ~ +85 °C	
Humidity	10% ~ 90% RH, non-condensing	

Vol. 2023.06 1/3

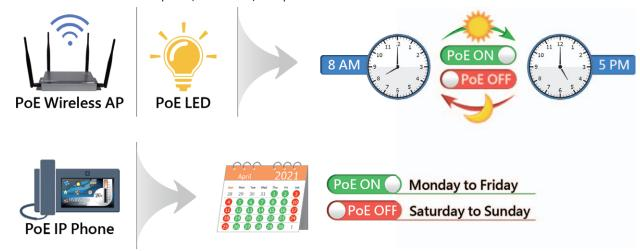
■ Web GUI Management Interface

iNS-308 IoT Switch Support Web GUI management interface, easy and quick to confi gure and monitoring Ethernet status, PoE Voltage, Current and Consumption, Provide customers with new options for intelligent management.



■ Power On/Off Schedule

An individual power on/off schedule is provided for each PoE port of the iNS-308. Auto turning off and turning on the devices at selected times can save manpower, time costs, and power when the devices are not in used.



■ Power Reset Schedule

The PoE powered devices may become slow or inoperable if they are left on for too long. A simple reset can help you to solve most problems most of the time. The iNS-308 offers an individual power reset schedule for each PoE port, you can configure the schedule through a web browser to reset your devices regularly and keep them working in good condition.

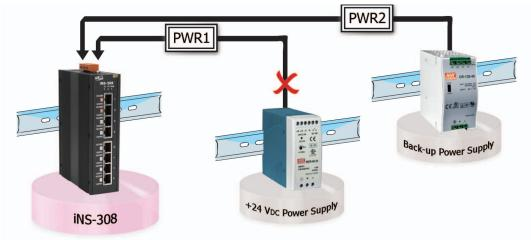


Vol. 2023.06 2/2

■ Redundant Power Input

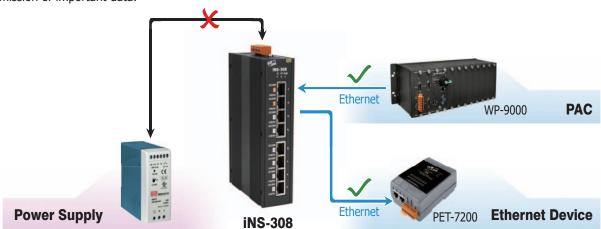
Both power inputs can be connected simultaneously to live DC power sources. If one power source fails, the other live source will act as a backup, and automatically supplies all of iNS-308 power needs.

If operating at high loading (total PoE Loading over 60w) suggest used dual input power supply.

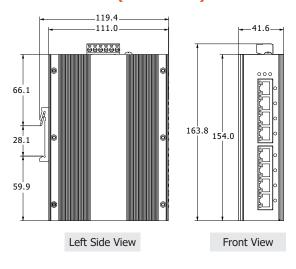


■ Ethernet bypass application

Supports Daisy chain technology, when iNS-308 Power fail, Port 7 & Port 8 will bypass Ethernet signal ensure the transmission of important data.



■ Dimensions (Units: mm)



Ordering Information

iNS-308 CR 8-port 10/100 Mbps PoE(PSE) IoT Swit (RoHS)	ch
--	----

■ Accessories (Optional)

SDR-240-24 CR	Power Supply, 88~264VAC to 24VDC/10A, 240 W, DIN-rail mounting (RoHS)
ASO-0015 CR	Wall Mount Kit (W:28mm) (RoHS)

Vol. 2023.06 3/3